## Read This First

#### Important Instructions For This Lesson

- 1. Print the PDF file
- 2. Watch all the videos in order
- 3. Go slowly! Take time after each video segment and try to master the given concept. It's more important to master a few new skills slowly than to be able to play everything "half-way."
- 4. Use the musical examples to practice the concepts discussed in the videos
- 5. Take action and do your assignments as quickly as possible!


# Music for video lessons


Use these musical examples while you watch each video.





Figure 2






## Figure 3




#### Figure 4


Intervals of C min. scale. 0 4 \$ \$ P5 P4 m3 M2 A B 3 5 3 5 3 6 3 3



## Figure 5



Minor interval family




Perfect interval family


				#6	+ - P
9 9 P4	Aug4	P5	Dim5	Aug5	P8
T A 3 B 2	4	5	4	6	5



















# Interval shapes on the fretboard

Memorize these and you'll be way ahead of the game!

#### Figure 9: Min 2nd





#### Figure 11: Min 3rd





#### Figure 13: Perfect 4th



#### Figure 15: Perfect 5th



#### Figure 17: Maj 6th



Figure 19: Maj 7th



# ] 1fr.





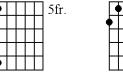
5fr.

2fr.

4fr.

## Figure 12: Maj 3rd

Figure 10: Maj 2



#### Figure 14: Aug 4th/Dim 5th



#### Figure 16: Min 6<sup>th</sup>/Aug 5th



#### Figure 18: Min 7th

4			5fr.

#### Figure 20: Perfect 8 (Octave)

			5fr.				2fr.
				Γ			
				∮			



#### Figure 21: Perfect 5th



#### Figure 24: Min 7th



#### Figure 27: Unison



#### Figure 30: Min 3rd



#### Figure 33: Dim 5th/Aug 4th

1			9fr.

#### Figure 36: Maj 6th



#### Figure 39: Perfect 8 (Octave)

		9fr.

#### Figure 22: Min 6th/Aug 5th



#### Figure 25: Maj 7th



#### Figure 28: Min 2nd



#### Figure 31: Maj 3rd



#### Figure 34: Perfect 5th

_	· · ·		
			9fr.

## Figure 37: Min 7th

h	g	ur	е	3,	IVIIN A
					9fr.
					-

#### Figure 23: Maj 6th



#### Figure 26: Perfect 8 (Octave)





#### Figure 29: Maj 2nd



#### Figure 32: Perfect 4th

	•	•		9fr.
		•	•	

#### Figure 35: Aug 5th/Min 6th

		7fr.

∮7fr.

#### Figure 38: Maj 7th

			9fr
		•	